RESORT IMPROVEMENT DISTRICT #1 GENERAL MANAGER'S REPORT MAY 2023

GENERAL MANAGER'S ACTIVITIES:

- Attended staff meetings.
- Worked with PG&E and ICF to complete and submit application for the Grid Resilience and Innovation
 Partnership (GRIP) program grant.
- Attended meetings with the board of directors regarding IBEW negotiations.
- Communications with SHN Engineering on the Sports Court and Fire Apparatus Building projects.
- Met with utility customers who were under threat of shut off and established payment agreements.

ADMINISTRATION DEPARTMENT:

- Attended various board meetings and staff meetings.
- Updated and made adjustments to RID web page for .gov compliance.
- Attended Superintendent's meetings.
- Assembled data for GSRMA Risk Management Accreditation Program and completed true-up information for 2022/23 payroll.
- Completed Airport Inspection with Cal Trans Inspector.
- Worked with PG&E to complete and submit GRIP grant application to the Department of Energy.
- Completed closeout paperwork for OES Community Power Resiliency Grant. (SCADA, Radios)
- Prepared Appropriation Tax Limit calculations for 2023/24.
- Prepared and submitted State Coastal Conservancy Wildfire Resilience Program Grant Quarterly
 Progress Report and first reimbursement claim package.
- Attended numerous budget meetings and worked on finalizing 2023/24 administration and parks departments budgets.
- Completed DMV annual driver's paperwork.
- Updated new contact information to numerous government agencies and web portals to enable new interim GM to communicate and sign on behalf of RID.
- Communicated with RID CPA regarding status of the 2020/21 audit.

WATER TREATMENT DEPARTMENT:

- New pre-chlorine gas feed injector and tubing installed.
- New fish ladder and 3rd chute dam boards replaced.

Resort Improvement District #1 General Manager's Report May 2023

Page 2 of 9

- Polymer feed streaming current controller probe and piston cleaned.
- Emergency eyewash/showers tested for operation.
- Submitted Annual Water Report to the State website.
- Submitted Annual Water Permit Progress Report to the State website.
- Supplied hydrant data for 122 Ocean View Road.
- Supplied hydrant data for 1020 Upper Pacific Drive.
- Two employees to Fortuna for RCAC class on Auditing and Leak Detection.
- Water and sewer hookup on Whale Point.
- Two employees to Fortuna for RCAC class on Cross Connection.

WASTEWATER TREATMENT DEPARTMENT:

- Gearbox installed on disc press rental, doesn't work.
- Darren from Waste 2 Water here to look at disc press to confirm bad batch of gearboxes.
- New clear diesel fuel tank installed, replacing 25-year-old rusting one.
- Bio-Health supplement used to bring health back to plant.
- Emergency eyewash / showers tested for operation. -Oxidation ditch rotors, clarifiers, front gate lubed.
- New toilet installed.
- New backflow preventer and pressure reducing valve installed for lab control building.
- Chlorine contact chamber cleaned.
- New gearbox installed on disc press rental.
- Advanced Security: 2 back up batteries replaced.
- Humboldt County Department Environmental Health here for inspection. Complaint attached to board packet.

Water/Wastewater Misc.

- Toured Board Members Janet Evans and Michael Soluri to wastewater and water facilities.
- Filed paperwork with O.S.H.A. to do a consultation on all of our facilities. August 2nd and 3rd.
- Working with Board Member Janet Evans on budgeting.

POWER GENERATION & DISTRIBUTION DEPARTMENT:

- Changed fuel tank at wastewater plant.
- Replaced generator 1 block heater.

Resort Improvement District #1 General Manager's Report May 2023

Page 3 of 9

- Attended union negotiations.
- Two outages on tie-line.
- Replaced one pole.
- Worked on GRIP grant.
- Checked on ordered equipment.
- Ordered fuses; they are a year out,
- Tree work.
- Worked on new fiscal budget.

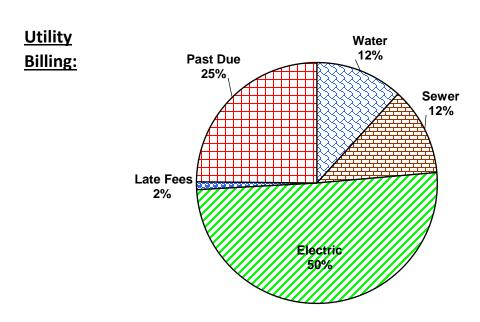
PARKS AND RECREATION AND MISCELLANEOUS:

- Relocated all stored items from Abalone Hall.
- Mowed.

END OF GENERAL DISCUSSION Provided by: RID Staff Member OPERATIONAL DATA FOLLOWS

APPENDIX OF OPERATIONAL DATA FOR THE MONTH OF MAY 2023

ADMINISTRATION



				Last
	Residential	Commercial	Total	Year's
Utility	Utilities	Utilities	Billing	Total
Water	\$24,568	\$2,487	\$27,055	\$26,637
Sewer	\$24,445	\$2,832	\$27,277	\$24,699
Electric	\$93,545	\$22,674	\$116,218	\$89,481
Late Fees	\$2,320	\$76	\$2,396	\$4,879
Past Due	\$54,790	\$2,375	\$57,165	\$66,919
Total	\$199,668	\$30,444	\$230,111	\$212,615

86.8% 13.2%

			Total	Last
Residential	Commercial	RID	Metered	Year's
Usage	Usage	Usage	Usage	Total
\$204,947	\$33,511	\$12,376	\$250,834	\$293,657
81.7%	13.4%	4.9%		
\$225,583	\$57,200	\$40,114	\$322,897	\$302,899
	Usage \$204,947 81.7%	Usage Usage \$204,947 \$33,511 81.7% 13.4%	Usage Usage Usage \$204,947 \$33,511 \$12,376 81.7% 13.4% 4.9%	Residential Commercial RID Metered Usage Usage Usage Usage \$204,947 \$33,511 \$12,376 \$250,834 81.7% 13.4% 4.9%

69.9% 17.7% 12.4%

PARKS AND RECREATION

Golf Links:

	Previous	Monthly	F/Y	
Revenue Source	Balance	Total	to Date	Budget
Greens Fees	\$9,302	\$870	\$10,172	\$15,000
Total Revenue to Date		\$10,172		

GOLF LINKS GREENS FEE HONOR SYSTEM SUMMARY THANK YOU FOR SUPPORTING CONTINUED OPERATION

Shelter Cove Golf Links Honorable Golfers April 2023

Greens Fees	Amount	May 2023 Amount
Kiosk Cash	\$260.00	\$260.00
Kiosk CC	\$610.00	\$610.00
Annual Greens Fees		
Purchasers	\$0.00	\$0.00
TOTAL		\$870.00

FIRE DEPARTMENT

RESPONSES:

Date:	Inc No.:	Description:	Amount:	F/Fs
5/8/2023	# 4626	Med Aid: BSB Shipman	1	6 F/Fs
5/9/2023	# 4642	Medical Aid	1	3 F/Fs
5/10/2023	# 4701	Public Assist: Lockout	1	2 F/Fs
5/15/2023	# 4882	Medical Aid: Cardiac	1	4 F/Fs
5/19/2023	# 5036	Public Assist: Smk Alarm	1	3 F/Fs
5/23/2023	# 5169	Medical Aid	1	7 F/Fs
5/24/2023	# 5215	Medical Rescue: Cliff	1	6 F/Fs
5/25/2023	# 5255	Medical Aid: Shasta Ct.	1	4 F/Fs
5/27/2023	# 5336	Medical Aid	1	7 F/F
5/27/2023	# 5337	Fire Unattended	1	1 F/F
5/31/2023	# 5463	P.A.: Disabled Vehicle	1	1 F/F

Resort Improvement District #1 General Manager's Report May 2023 Page 6 of 9

EQUIPMENT STATUS:	ID#	
Command/ Ocean Rescue	5100	In Service
Brush Engine	5111	In Service
WUI Type 1 Engine	5116	In Service
Command Type 6 Wildland Engine	5146	In Service
Rescue/ Engine Type 6	5147	In Service
Rescue/ Ambulance	5171	In Service
RIB 17 ft Boat	5172	In Service
Yamaha Jet Ski	5173	In Service
Honda ATV	Fire	In Service
Honda Side-by-side	Fire	In Service
Type 2 Engine	5166	In Service

TRAINING ACTIVITIES:

<u>Drills:</u>		Date:	Description:	F/F Turnout:
	Fire Drill:	5/3/2023	Inventory	17 F/Fs
	Med Drill	5/10/2023	Anaphylaxis, EpiPen	14 F/Fs
	Med Drill:	5/12/2023	Gurney Practice	4 F/Fs
	Fire Drill:	5/17/2023	Duty Officers Meeting	8 F/Fs
	Fire Drill:	5/17/2023	Timed Pack Test: Airport	21 F/Fs
	Fire Drill:	5/24/2023	Chk Wildland Gear, Interview, AAR	14 F/Fs

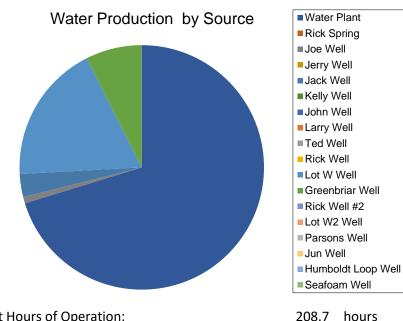
ELECTRICAL UTILITY

ELECTRICAL SERVICE CONNECTIONS:

		<u>Locations</u>
Services Requested:	1	55 Whale Point
Services Connected:	0	
Previous Connections:	0	
F/Y Connections to		_
Date:	0	_
POWER OUTAGES:		
Scheduled Outages:	0	
Unscheduled Outages:	2	Tie Line
		_
Total # of Outages:	2	

WATER UTILITY

• Total Gallons Finished Water Produced: 2,763,007 gallons Water Plant (Telegraph Creek): 1,941,000 gallons Rick Spring (Toth Rd): gallons Joe Well (Cougar Rd): 23,412 gallons Jerry Well (Willow Glen Rd): 0 gallons Jack Well (Willow Glen Rd): 83,926 gallons Kelly Well (Kelly Rd): gallons John Well (King's Peak Rd): 0 gallons Larry Well (Wood Ct): 0 gallons Ted Well (Shaller Ct): gallons Rick Well (Toth Rd): gallons Lot W Well (Willow Glen Rd): 509,036 gallons Greenbriar Well (Toth Rd): 205,633 gallons Rick Well #2 (Toth Rd): gallons Lot W2 Well (Willow Glen Rd): 0 gallons Parsons Well 0 gallons Jun Well 0 gallons **Humboldt Loop Well** 0 gallons Seafoam Well gallons



1.79

76.46

78.25 inches

inches

inches

- Water Treatment Plant Hours of Operation:
- Monthly Rainfall Total:
- Previous WY Rainfall Total:
- Current WY Rainfall Total:

Resort Improvement District #1 General Manager's Report May 2023 Page 8 of 9

WATER SERVICE CONNECTIONS:

Locations

• Services Requested:

Services 1 Connected:

55 Whale Point

Previous

Connections

0

1

• F/Y Connections to

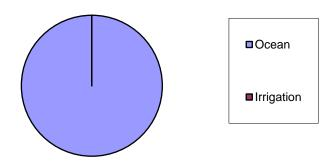
date:

WASTEWATER UTLITY

FLOWS INTO PLANT:

High:	71,671 gals/day
Low:	43,340 gals/day
Monthly Total:	1.706,093 gallons

Wastewater Treatment Plant Effluent



SEWER SERVICE CONNECTIONS:

• F/Y Connections to

date:

Locations

 Services 		
Requested:	1	55 Whale Point
 Services 		20 W Hare 1 31110
Connected:	0	
Previous Connections		

1

CAPITAL CONSTRUCTION PROJECTS

Construction work & Cal-Fire crews

INTRA DEPARTMENTAL SAFETY MEETINGS

Date	Items Discussed	
5/31/23	Online, Target Solutions.	

Resort Improvement District #1 General Manager's Report May 2023 Page 9 of 9

ON-CALL INCIDENT REPORT

OIT OALL III	OIDEITT KEI OKT			
Date/Time	Location	Description of Incident		
5/6/2023				
5/7/2023	Wastewater Plant	Security Alarm sounding		
Personnel Re	Personnel Responding: Travis Thompson			
Date/Time	Date/Time Location Description of Incident			
5/20/2023 Blueridge Rd. Broken Lateral				
Personnel Responding: Dylan Brown, Bud Lair, Joe Mendes, Frank Wilson				

END OF REPORT